MICHIGAN STATE UNIVERSITY **Beta Presentation Ocean Carbon Pollution Cleanup** The Capstone Experience Team Anthropocene Institute **Henry Bock** William Chasteen Faith Dawson Cam Koons Nitin Polavarapu **Blake Potvin** Department of Computer Science and Engineering **Michigan State University**

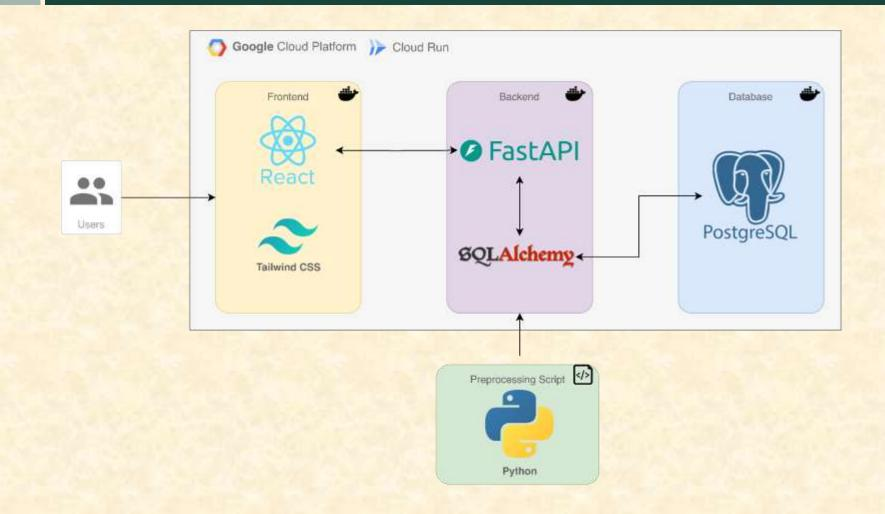
From Students... ...to Professionals

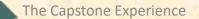
Fall 2024

Project Overview

- Analyze ocean sensor network configurations for an iron fertilization experiment
- By modeling various proposed buoy layouts and comparing how effective data collection will be
- Create visualizations and graphs of the prospective outcomes to convey potential experimental results

System Architecture





Home

 Image: Contract of the second of the seco

What does it do? Ocean Carbon Pollution Cleanup Analysis Tool

This host was marked by a third space state ultraversep bareauter objects lapidops total to assist The Arthreapone's watchare with the circles charge meeting. The Arthreapone's large state of the arthreapone's Patiencies's watchard to states' constraints' from the place of the Arthreapone's the that prevents insult to the place of the Arthreapone's the that prevents insult to the place of the Arthreapone's the that prevents insult to the more efficient condex and placement of heavy to require the state collection process and induces contra

What is Ocean Iron FortElization1 +

Research Analysis Portal 🔶

00+0

=

Background

10 - 3 -

Ocean Carbon Pollution Cleanup Analysis Tool

Iron Fertilization and Phytoplankton Information

@ Haller transmittation ophics in Station Background

Phytoplankton

Phytoplankton play a crucial role in carbon sequestration, significantly contributing to the research addity to absorb atmosphere: CO2. These microscopic marine plants utilize photosynthesis to convert carbon devide into organic mattice, effectively sequestering carbon in the deep occurs when they die and sink. 00+0

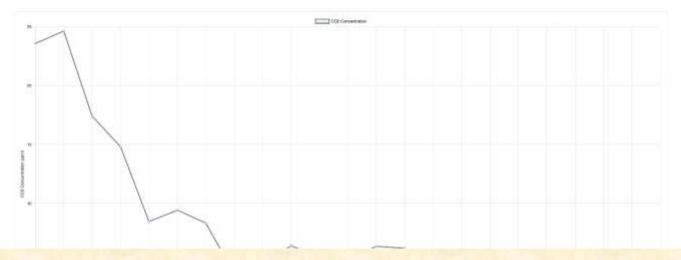
=

Collecting Data



Experiment Model

(- <)	@ the best second as a give to Statistican tests	10 A		@ © +)	
sain Carbon Pollution Cleanup Analysis Tool					
	Experiment Model				
10 long toronate •					
 Collection Accounty: 22% 		4	A		
🛃 Tatal Bionyo: 26	Contraction of the second second		4		
5ttal Cont. \$\437,500					
002 Variance: 0.45 gpm/			4		
Chlorophyll Variance: 0.119 (agf.)*		A	*		
1 Balletty Variance: 0.366 (ppt)*	Day: 0				



Experiment Model 2

	@ washington and	endine anglese definites/exercises equila-		@ @ +
en Gerbort Pollution Cleanup Analysis Tor	9			
	A A A A A A	4 4 10 10 10 10 10 10		
		Deter Dooin Discord Date		
		Constant Constant		
		Graphical Algae Model		
		Updates Every 5 Days		
	Water Blocks 1 W		4.Correst Hetenards. *	
			Management of the Annual State of the State	
	AAAAA		A 4	
	* * * * *			
	AAAA			
	AAAAA		1	
			*	
	<u>****</u>		<u> </u>	
w:5				
iy: 5				
ny: 5				
ripering Algae Blooms	vernially teatricial arguestrictores			
ngaring Algae Blooms. winge, map 11ek 0 tasys measuring is po whoge, map 11ee 1 booys measuring enh	inced alger growth			
ngaaring Algae Blooms. wings, map 1 hal 0 hasys measuring sign wings, map 1 hai 1 booys measuring enh wings, map 1 hai 34 boots measuring en	anced algae growth '			
age; 5 mpanting Algae Blooms. evenge, map 1 he. 0 taxys measuring is po evenge, map 1 he. 1 boxys measuring even evenge, map 1 he. 34 boxys measuring re- evenge, map 2 he. 0 boxys measuring a p	anced algae growth ' nnar dges anazimi obohlady hannful algae blacon			
ngaaring Algae Blooms. xomge, mei 1 fas 0 taast teataring is pe retoge, map 1 fas 1 boots resouring ent retoge, map 1 fas 34 boots resouring in reteige, map 2 fas 0 boots measuring is reteige, map 2 fas 0 boots measuring ent	arcord algae growth what objet articutts objetally tamtiful algae broott taecert algae growth			
nguaring Algae Blooms. wenge, map thui 0 buoya measuring is pe winge, map thui 1 buoya measuring erh wenge, map thui 24 buoya measuring en wenge, map 2 bas 0 buoya measuring a pe	arcord algae growth what objet articutts objetally tamtiful algae broott taecert algae growth			

The Capstone Experience

Team Anthropocene Institute Beta Presentation

About

(D - C)

Ocean Cerbon Pollution Cleanup Analysis Tool



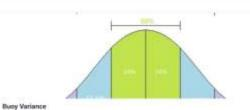
NDAA

The Notional Oceanic and Atmospheric Administration (NOAA) conducts important work, them monitoring the clinion and fisheries to foresasting the weather and northern lights. Many of the datasets our system uses are from a multi organizational effort, portially funded by NOAA, to rethink the way the triplical Pacific to downed and monitored.



In the last recommendation or gives the Hardenbeimer

Our primary data model is based off of a series of measurements from a single buoy traveling is a straight Into. We used advanced statistical methods, including the equations shown above, to extrapolate any two points from this straight line of data into a larger set of data points throughout the entire experimental area.



The busy satarce is a measure of tote consistent the data collected across the busy network is. We used

while values further from 0 abov that there are inconsistencies within the data collected.

statistical analysis to find this number, of which a value closer to 0 shows a greater consistency in the network

00+0

=

Algae Growth

Modeling stgar growth under ideal conditions involves simulating how algae populations expand when provided with optimal light, nutrients, and temperature. The exponential growth equation used is intrapolated and fit with basic wave patterns from a paper tilled "Modeling and Optimization of Algue Growth".



Anthropocene institute

The Anthropoceve Votitule has the uttinue goal of making Earth abundant and sustainable for all generations to come. They are working to achieve this goal by connecting experts with government organizations, providing funding to opcoming technologies, and promoting education about the climate.

Capstone

Colleges like Michigan State University collaborate with companies like the Anthropocene Institute, antividing attalents with hands, on experience while helping businesses acress heat tolent and prototypes for various Linkson reach.

What's left to do?

- Features
- Stretch Goals
 - Daily Algae Graphical Updates
- Other Tasks
 - Citation Linking
 - Client Textual Updates on Background Page
 - Tooltip Bug Fix
 - Buoy Cost Change
 - Experimental Model Page Context
 - Dark Mode Bug Fix
 - Web Deployment

Questions?

