MICHIGAN STATE UNIVERSITY

Project Plan Enterprise Architecture Roadmap

The Capstone Experience

Team Quicken Loans

Brian Chivers
Chase Grove
Emily Klopfer
Eric Nartker
Bence Toth

Department of Computer Science and Engineering Michigan State University

Fall 2015



Functional Specifications

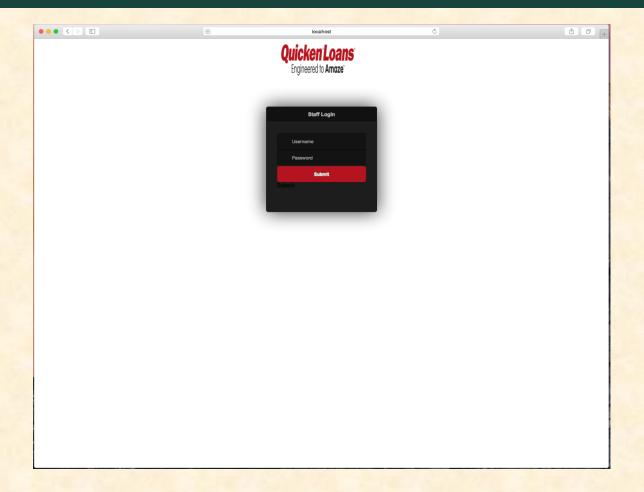
- Roadmap Page The landing page of the application that allows the user to open a new project, view their personal projects or all projects on the database
- Editing Mode This function is called when a project is opened, the user can ad or remove data points while also seeing the presentation view that the project will have when in presentation mode
- Presentation Mode This is the mode seen by the audience of the presentations, these include clickable interaction with the presenter that allows them to delve deeper into the project's specifications

Design Specifications

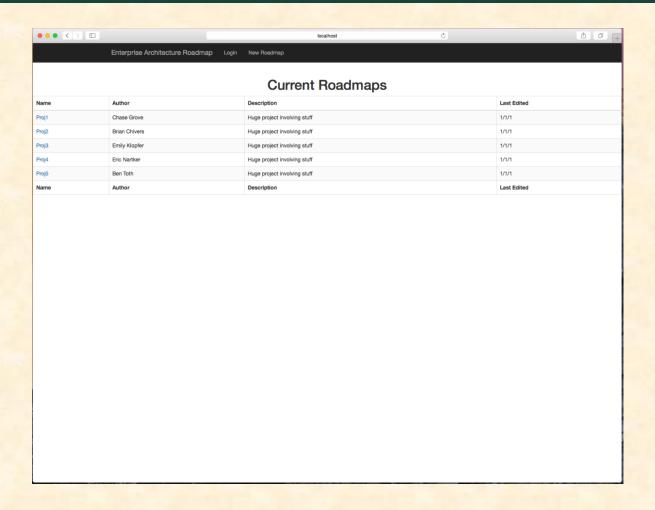
- Login Page
- Roadmap Page
 - All Current Roadmaps
 - Search Functionality
- Roadmap Tool
 - Data input (collapsible)
 - Live data visualization
 - Second level modal box
 - Presentation Mode



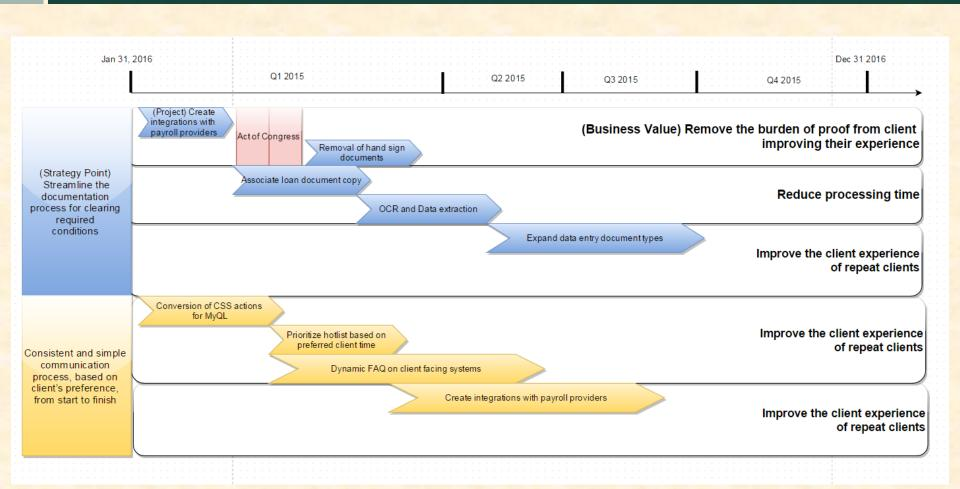
Screen Mockup: Login Screen



Screen Mockup: Roadmap Screen



Screen Mockup: Design Mockup





Streamline the documentation process for clearing required conditions

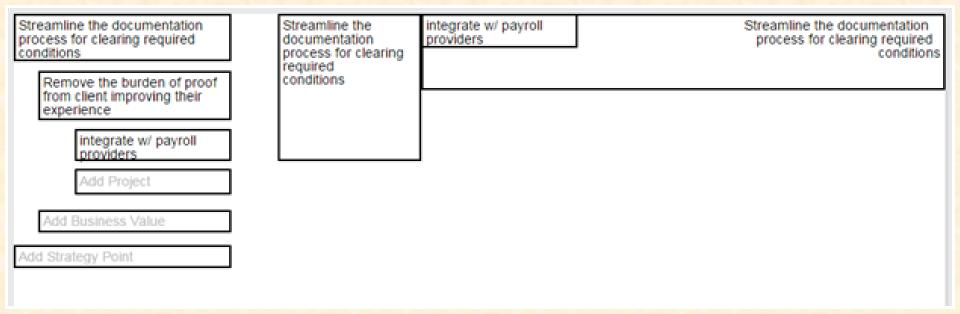
Add Business Value

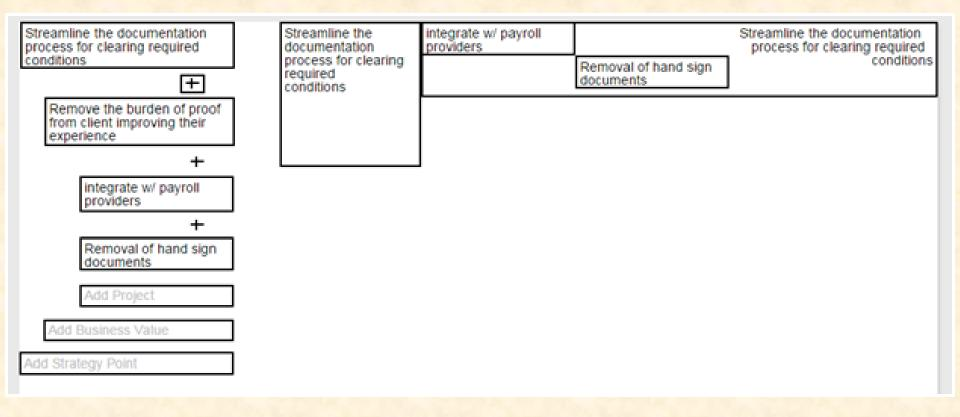
Add Project


Add Strategy Point

Streamline the documentation process for clearing required conditions

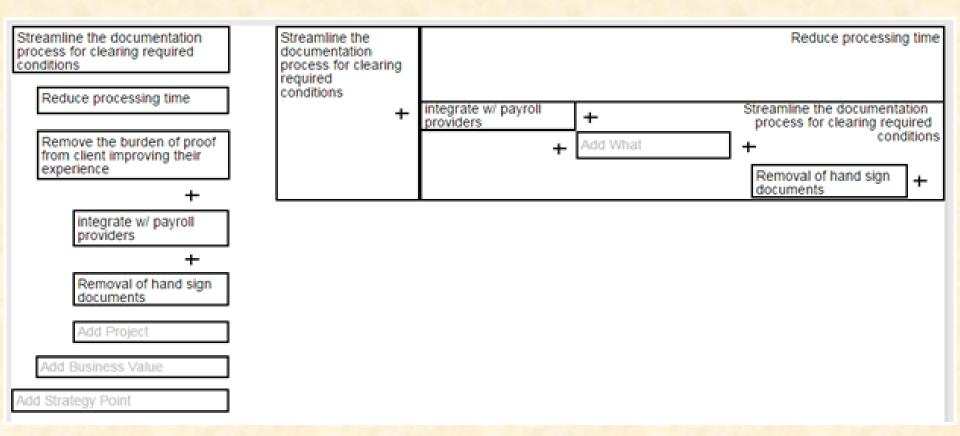


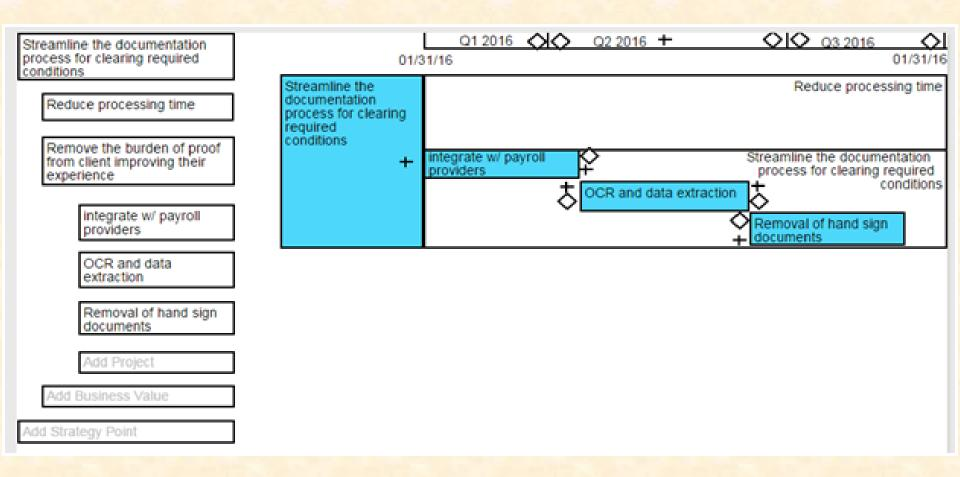




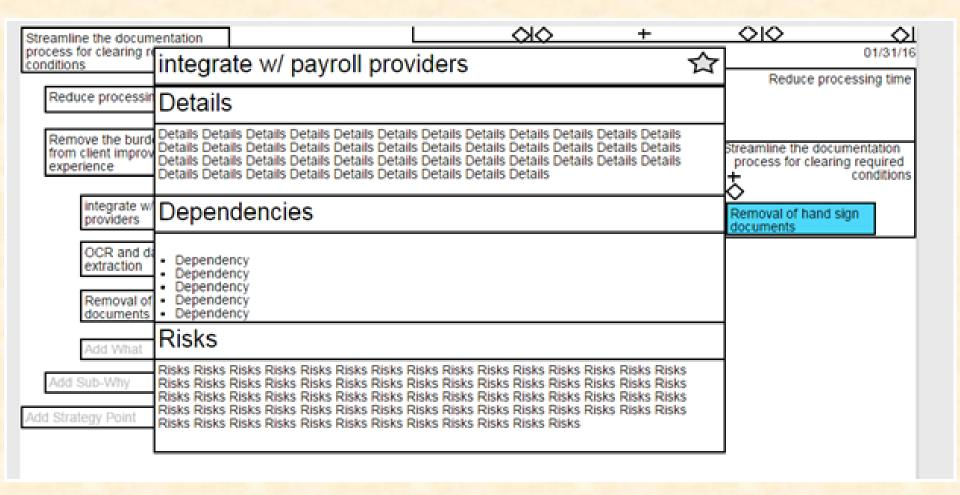












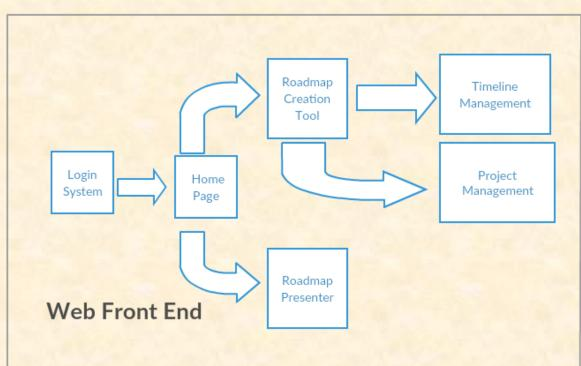
Technical Specifications

- Microsoft SQL Server
- IIS Web Server
- Web Front End
 - Login System
 - Roadmap Page
 - Roadmap Creation Tool
 - Timeline Management
 - Project Management
 - Roadmap Presenter



System Architecture





System Components

- Hardware Platforms
 - Microsoft Server 2012
- Software Platforms / Technologies
 - Microsoft SQL Server 2012
 - IIS Web Server
 - Visual Studio 2015

Testing

- Unit Testing
 - Microsoft Unit Testing Framework
 - Regression Testing
 - Track Progress
 - Identify problems
 - Identify Risk Areas
- Functional Testing
 - Weekly client consultations
 - Enterprise Architecture Team feedback sessions

Risks

- Visualization will because overly cluttered with excessive data
 - Hiding data in secondary layer on webpage
- Teams lack of web development experience
 - Choosing language with most team experience'
 - Using resources from Quicken Loans and the University
- Database and Webpage integration
 - Frequent full team meetings and group development
- UI effectiveness
 - User experience session with Quicken Loans
 - Quicken Loans has constant access to the progress